CFPO-4 High Stability OCXO



ISSUE 5; 1 NOVEMBER 2008 - RoHS 2002/95/EC

Description

 High stability Oven Controlled Crystal Oscillator OCXO manufactured for us by Rakon

Package Outlines

- 40 x 30 x 20mm (40)
- 51 x 41 x 25mm (51)
- 50.8 x 50.8 x 25mm (50)

Frequency Ranges

- 2 to 16.384MHz (CFPO-4, A1, A2)
- 2 to 40MHz (CFPO-4, A3, A4)

Output Compatibility & Load

- Sine > 3 dBm into 50Ω (S)
- HCMOS (C)

Operating Temperature Range

■ -20 to 75°C

Storage Temperature Range

■ -55 to 90°C

Supply Voltage

- Standard: 12V (12)
- Optional: 9V (9), 15V (15)

Input Current @ 12V (Power Consumption)

- Warm up: ≤ 500mA (≤ 6W)
- @ 25°C: ≤ 150mA (≤ 1.8W) (calm air)

Warm Up Time @ 25°C (typical)

■ $\leq \pm 1 \times 10^{-8}$ after 10 minutes (calm air)

Retrace after 24 hours off @ 25°C

■ ≤ ±5 x 10⁻⁹ after 60 minutes

Phase Noise @ 10.0MHz (sine output)

- 10Hz ≤ -115 dBc/Hz
- 100Hz ≤ -135 dBc/Hz
- 1kHz ≤ -150 dBc/Hz
- 10kHz ≤ -155 dBc/Hz

Environmental (non-operating)

- Shock: 50g for 11ms
- Vibration: 10g for 10 to 500Hz

Weight/Mass

- ≤ 80g (51)
- $= \le 100g (50)$

Marking Includes

 Model Number (including options) + Frequency + Serial Number + Date Code

Packaging

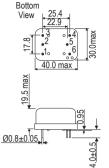
■ Bulk

Minimum Order Information Required

■ Frequency + Model Number + Package Outline + Output Signal + Supply Voltage + Oven Alarm (if applicable)



Outline (mm) - Package 40

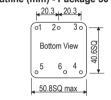


Pin Function

- Frequency Control Input
 Output reference
- voltage
- 3. Input supply (+) 4. Output signal
- Mechanical GND and (-) supply

All tolerances ±0.2mm

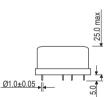
Outline (mm) - Package 50



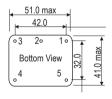
Pin Function

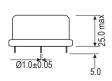
- Frequency Control Input
- 2. Output ref. voltage
- Output signal
- Mechanical GND
 and (–) supply
- 5. Input supply (+)

All tolerances ±0.2mm



Outline (mm) - Package 51





Pin Function

- Mechanical GND and supply
- 2 Frequency Control Input
- 3 Ref. voltage output
- 4 Supply Input
- 5 Signal output

All tolerances ±0.2mm

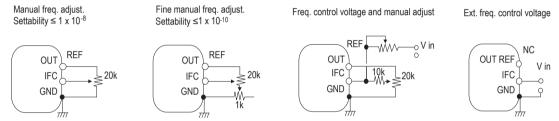


Electrical Specification - maximum limiting values

ziootiioai opo	TO SELECTION OF SE											
Operating Temperature	Stability within Temperature	Long Term Stability @ 25°C after 30 days operation			Frequency Adjustment from 0V to V Ref*	Frequency Stability Vs Supply Voltage Change	Model Number					
Range	Range pk to pk	Per Day	Per Month	Per Year	(pk-pk)	(±5%) and Load Change (50Ω ±10%)						
–20 to 75°C	≤3x10 ⁻⁹	≤±7x10 ⁻¹¹	≤±2x10 ⁻⁹	≤±1.2x10 ⁻⁸	≥7x10 ⁻⁷	≤±2x10 ⁻¹⁰	CFPO-4 A1					
	≤5x10 ⁻⁹	≤±1x10 ⁻¹⁰	≤±3x10 ⁻⁹	≤±1.5x10 ⁻⁸			CFPO-4 A2					
	≤1x10 ⁻⁸	≤±2x10 ⁻¹⁰	≤±6x10 ⁻⁹	≤±3x10 ⁻⁸		≤±5x10 ⁻¹⁰	CFPO-4 A3					
	≤1x10 ⁻⁸	≤±3x10 ⁻¹⁰	≤±1x10 ⁻⁸	≤±5x10 ⁻⁸			CFPO-4 A4					

	≤IXIU ⁻⁰	≤±2X10 ⁻¹⁰	≥±6X10 ⁻³	≤±3X10 ⁻⁰			CFPU-4 A3					
	≤1x10 ⁻⁸	≤±3x10 ⁻¹⁰	≤±1x10 ⁻⁸	≤±5x10 ⁻⁸			CFPO-4 A4					
Ordering Examp	le	CFPO-4-A1 50 S	12 A 8.192MHz									
Model—												
Package outline (40) (50) (51)												
Output Signal (C) (S**)												
Supply Voltage (9) (12) (15)												
Oven Alarm Option (A)												
Frequency (MHz	r) —											
*Voltage Referen	nce: +8.0V ±0.2V											
**Sine available in package 40 from 8.19 to 16.384MHz												

External Frequency Adjustment



All potentiometers must be 10 turns type with temperature coefficient 50ppm/°C

